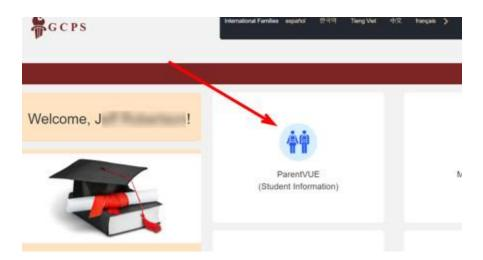
There are three options for activating your account.

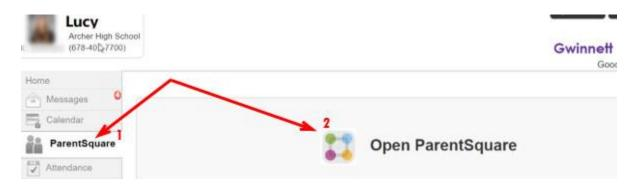
### Option 1:

Parents with a ParentVUE account can activate through ParentVUE.

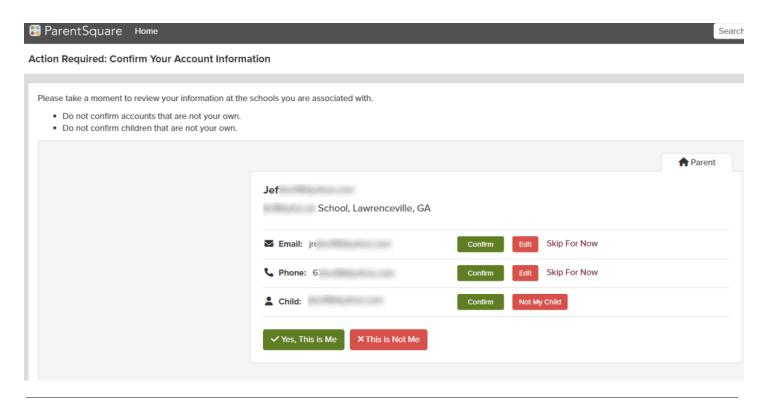
1. Once logged into the Parent Portal, open ParentVUE.



2. Once ParentVUE has opened, select the *ParentSquare* tab in the left-hand toolbar and select *Open ParentSquare*.



3. When you click on the *Open ParentSquare* link the first time, you will receive a message to confirm your account.



### Option 2:

Parents with a ParentVUE account can activate via ParentSquare directly.

1. Parents can go directly to ParentSquare.com (or via the app) and enter a phone number or email address. If an email address is entered, the following message will appear.



2. Within the email, you will be prompted to reset your password. Select the *Reset Password* button.

ParentSquare <donotreply@parentsquare.com>
 To: i



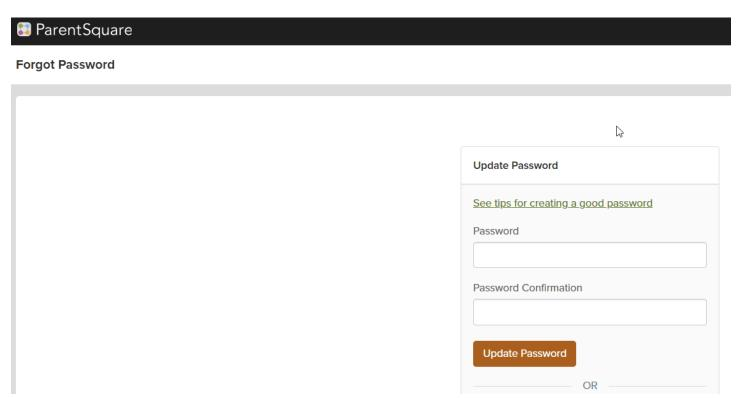
#### Reset Password

To reset your password, click the link below. If you did not request your password to be reset, just ignore this email and your password will continue to stay the same.

Reset Password

Please do not reply to this email.

3. Enter your desired password and select *Update Password*.



Please note: Parents will not receive an email from ParentSquare if the email address they entered is not the same address they use for the Parent Portal at the time of Online Registration. You will need to contact your local school to update the email address they have on record. Any changes will appear in ParentSquare the next day.

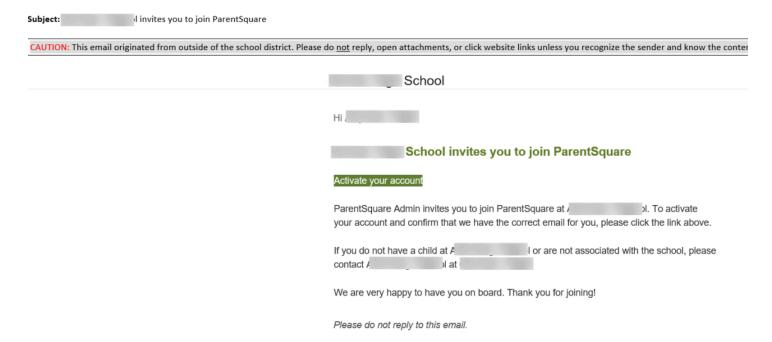
#### Option 3:

Parents without a ParentVUE account can activate via ParentSquare directly.

1. Parents can go directly to ParentSquare.com (or via the app) and enter a phone number or email address. If an email address is entered, the following message will appear.

An email has been sent with password reset instructions. Remember to check your spam folder too.	×
If you don't receive the email, it is likely that your email is not in our system or not being sent to ParentSquare from your school. Please contact your school to add this email.	

2. If the email address is a valid email address loaded into ParentSquare from our student information system, you will receive the following email.



3. Within the email, select the *Activate your account* button. A new window will open for you to create a new account.

Welcome !	Already have a ParentSquare account?  Sign In to Combine Existing Account  OR  Create a New Account  Name		
School			
Please complete your registration to begin using ParentSquare in .			
School.	Amy	Robertson	
	Email		
	ć winnett.k12.ga.us		
	Password		
	Confirm Password		
	By proceeding, you are confirming that you agree to ParentSquare's Terms of Use		
Reg		Register	

Please note: Parents will not receive an email from ParentSquare if the email address they entered is not the same address they use for the ParentVUE at the time of Online Registration. You will need to contact your local school to update the email address they have on record. Any changes will appear in ParentSquare the next day.